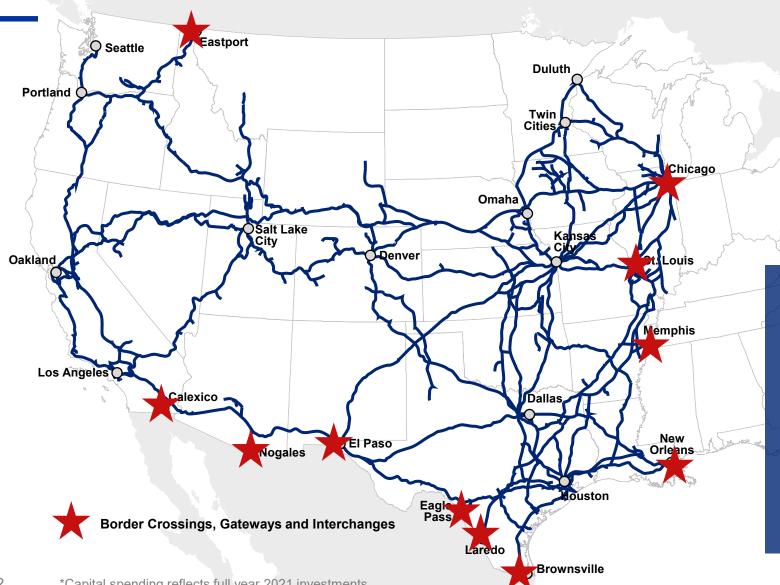
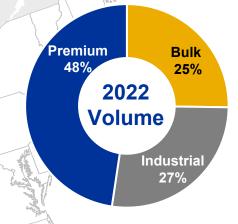


Premier North American Rail Franchise





- Operations in 23 States
- 32K+ Route Miles
- 10K+ Shippers
- 7K+ Locomotives
- 52K+ Freight Cars
- '23 Capital Spending \$3.6B*



Union Pacific Business



BULK

Food & Beverage Grain Biofuels Coal Renewables



PREMIUM

Intermodal Autos



INDUSTRIAL



Plastics
Industrial Chemicals
Soda Ash
Construction
Metals
Forest
Specialized
LPG & Petroleum

\$23.2 BILLION 2022 Freight Revenue




2023 Volume Outlook

Bulk



- Grain
- Coal
- Biofuels

Industrial



- Industrial Production
- Forest Products
- Metals
- Construction

Premium



- Domestic Intermodal
- International Intermodal
- Automotive



Investing In Our Future

~\$3.6 Billion 2023 Capital Plan



Infrastructure Replacement



Locomotives & Equipment




Capacity & Commercial Facilities








Serve: Safe, Consistent, Reliable and Efficient Service









Grow: Advancing Customer Experience & Expanding Our Reach











Win: Leveraging Premier Franchise to Deliver Strong Results

2022 Results & Industry Rank



Train Length 9,329
Flat vs. 2021
(Max on Route)

Record Fuel
Consumption Rate
-1% vs. 2021



Together: Sustainability and DE&I Progress

Union Pacific's Baseline (2018) Green House Gas (GHG) Footprint

